Inorg. Chem. 2007, 46, 5149-5151

Inorganic Chemistry

Quasi-Thermoneutral $P \rightarrow B$ Interactions within Di- and Tri-Phosphine Boranes

Sébastien Bontemps,[†] Ghenwa Bouhadir,[†] Philip W. Dyer,[‡] Karinne Miqueu,^{*,§} and Didier Bourissou^{*,†}

Laboratoire Hétérochimie Fondamentale et Appliquée (UMR CNRS 5069), Université Paul Sabatier, 118, route de Narbonne, 31062 Toulouse Cedex 09, France, Department of Chemistry, Durham University, South Road, Durham, DH1 3LE, U.K., Equipe de Chimie-Physique (UMR 5254-IPREM), and Université de Pau et des Pays de l'Adour, Avenue de l'Université, BP 1155, 64013 Pau Cedex, France

Received April 5, 2007

Spectroscopic, structural, and theoretical evidence is provided for both *open* (no intramolecular $P \rightarrow B$ interaction) and *closed* (with intramolecular $P \rightarrow B$ interaction) forms of the di- and tri-phosphine boranes [o-(iPr_2P)C₆H₄]₂BPh (**2**) and [o-(iPr_2P)C₆H₄]₃B (**3**).

Ambiphilic compounds combining both donor and acceptor functionalities have attracted increasing interest over the past 20 years as multi-center catalysts,¹ molecular probes,² and nonlinear optical materials.³ Notably, recent investigations on phosphine—borane (PB) derivatives have further extended the synthetic interest of ambiphilic compounds, with PB-containing species having been demonstrated to be (i) versatile ligands for transition metals⁴ affording unusual M \rightarrow B interactions;⁵ (ii) metal-free systems capable of reversible dihydrogen activation under mild conditions;⁶ (iii) direct precursors for photoisomerizable heterodienes;⁷ and (iv) readily tuneable fluorescent systems.⁸

- [§] Université de Pau et des Pays de l'Adour.
- (a) Rowlands, G. J. Tetrahedron 2001, 57, 1865. (b) Gröger, H. Chem. Eur. J. 2001, 7, 5247. (c) Shibasaki, M.; Kanai, M.; Funabashi, K. Chem. Commun. 2002, 1989. (d) Ma, J.-A.; Cahard, D. Angew. Chem., Int. Ed. 2004, 43, 4566.
- (2) Boronic acids featuring a pendant amino group have been used for chemosensing, see (a) James, T. D.; Sandanayake, K. R. A. S.; Shinkai, S. Angew. Chem., Int. Ed. 1996, 35, 1910. (b) Zhu, L.; Zhong, Z.; Anslyn, E. V. J. Am. Chem. Soc. 2005, 127, 4260. (c) Bresner, C.; Aldridge, S.; Fallis, I. A.; Jones, C.; Ooi, L.-L. Angew. Chem., Int. Ed. 2005, 44, 3606. In addition, o-(Ph₂N)C₆H₄[B(C₆F₅)₂] was proved to act as a Lewis acid/Lewis base trap toward H₂O and HCI: (d) Roesler, R.; Piers, W. E.; Parvez, M. J. Organomet. Chem. 2003, 680, 218.
- (3) Entwistle, C. D.; Marder, T. B. *Angew. Chem., Int. Ed.* **2002**, *41*, 2927 and references therein.
- (4) (a) Bontemps, S.; Gornitzka, H.; Bouhadir, G.; Miqueu, K.; Bourissou, D. Angew. Chem., Int. Ed. 2006, 45, 1611. (b) Bontemps, S.; Bouhadir, G.; Miqueu, K.; Bourissou, D. J. Am. Chem. Soc. 2006, 128, 12056. (c) Emslie, D. J. H.; Blackwell, J. M.; Britten, J. F.; Harrington, L. E. Organometallics 2006, 25, 2412. (d) Oakley, S. R.; Parker, K. D.; Emslie, D. J. H.; Vargas-Baca, I.; Robertson, C. M.; Harrington, L. E.; Britten, J. F. Organometallics 2006, 25, 5835.

10.1021/ic7006556 CCC: \$37.00 © 2007 American Chemical Society Published on Web 05/25/2007

Depending on the disposition of the donor and acceptor moieties about an organic backbone, ambiphilic compounds may adopt *closed* or *open* forms in which there is, or is not, an intramolecular donor \rightarrow acceptor interaction, respectively.⁹ Chemical interconversion between these two forms has been quite extensively studied for amine-borane (NB) systems, with its pivotal role in chemosensing having been recognized, for example.¹⁰ In contrast, P \rightarrow B interactions in PB derivatives have been scarcely investigated; only the limiting cases that either have or do not have an interaction have been described to date.¹¹

Here we report on the unusual behavior encountered in o-(di- and tri-phosphine)-substituted triarylboranes 2 and 3. Spectroscopic analyses reveal the coexistence in solution of the *open* and *closed* forms for both compounds 2 and 3, with the *open* form 20 and *closed* form 3c having been structurally authenticated. These observations are supported by DFT calculations, which substantiate the propensity of the *o*-phenyl spacer to induce quasi-thermoneutral intramolecular $P \rightarrow B$ interactions in these systems.

- (6) (a) Welch, G. C.; San Juan, R. R.; Masuda, J. D.; Stephan, D. W. Science 2006, 314, 1124. (b) Kubas, G. J. Science 2006, 314, 1096.
- (7) Bebbington, M.; Bontemps, S.; Bouhadir, G.; Bourissou, D. Angew. Chem., Int. Ed. 2007, 46, 3333.
- (8) Dibenzophosphaborins were recently found to exhibit tuneable fluorescent properties: (a) Agou, T.; Kobayashi, J.; Kawashima, T. Org. Lett. 2005, 7, 4373. (b) Agou, T.; Kobayashi, J.; Kawashima, T. Inorg. Chem. 2006, 45, 9137.
- (9) For the NB system (2-picolyl)BCy₂, an equilibrium between the monomeric and dimeric forms has been observed: Vergnaud, J.; Ayed, T.; Hussein, K.; Vendier, L.; Grellier, M.; Bouhadir, G.; Barthelat, J.-C.; Sabo-Etienne, S.; Bourissou, D. *Dalton Trans.* 2007, DOI: 10.1039/b704993p.
- (10) Zhu, L.; Shabbir, S. H.; Gray, M.; Lynch, V. M.; Sorey, S.; Anslyn, E. V. J. Am. Chem. Soc. 2006, 128, 1222 and references therein.
- (11) Braunschweig, H.; Dirk, R.; Ganter, B. J. Organomet. Chem. 1997, 545–546, 257 and references therein.

^{*} To whom correspondence should be addressed. Email: dbouriss@ chimie.ups-tlse.fr. Fax: +33 5 6155 8204.

[†] University Paul Sabatier (Toulouse).

[‡] Durham University.

⁽⁵⁾ Transition metal → borane interactions were first structurally authenticated within metallaboratranes: Hill, A. F.; Owen, G. R.; White, A. J. P.; Williams, D. J. Angew. Chem., Int. Ed. 1999, 38, 2759. For recent discussions on the precise nature of such interactions, see: Hill, A. F. Organometallics 2006, 25, 4741 and Parkin, G. Organometallics 2006, 25, 4744.

COMMUNICATION

Scheme 1. Synthesis and *Open/Closed* Structures of the Di- and Tri-Phosphine-Boranes **2** and **3**

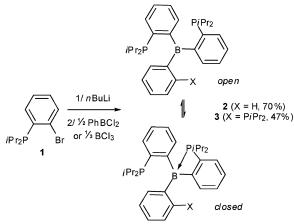


Table 1. Experimentally Determined and Calculated ³¹P and ¹¹B NMR

 Chemical Shifts (in ppm) at 298 K unless Otherwise Stated

	exptl/theor	conditions	^{11}B	³¹ P
2	exptl	THF	+43.1	+11.0
20	exptl	solid	+71.0	-2.0
20	theor	-	+64.4	+13.4, +12.3
2c	theor	-	+12.1	$+25.5 (P \rightarrow B), +9.8$
3	exptl	THF	+50.1	+4.9
3c	exptl	THF ^a	-	$+26.1 (P \rightarrow B), -2.9$
3c	exptl	solid	+13.0	$+28.5 (P \rightarrow B), +1.0, -1.1$
3c	theor	-	+14.5	$+25.8 (P \rightarrow B), +8.0, +4.0$
30	theor	-	+65.4	+15.1, +10.5, +8.6

^a At 173 K.

The diphosphine borane 2 was prepared as previously described^{4a} by bromine-lithium-boron exchange starting from the readily available (*o*-bromophenyl)phosphine 1^{12} and PhBCl₂ (Scheme 1). Following the same strategy with BCl₃. the related triphosphine-borane 3 was obtained in 47% isolated yield.¹³ The solution-state (THF- d_8) multinuclear NMR data (Table 1) for 2 and 3 are very similar and merit little comment, except for the ¹¹B NMR chemical shifts (2, +43.1 ppm; 3, +50.1 ppm), which are in between those of free triarylboranes ($\delta^{11}B \approx 70 \text{ ppm}$)¹⁴ and of the few phosphine adducts thereof (δ^{11} B ≈ 0 ppm).¹⁵ Comparison of all these ¹¹B NMR data suggests that compounds 2 and 3 exist in solution either in rapid equilibrium between the open and closed forms or as intermediate structures. In order to probe this unusual behavior, DFT calculations were performed on the complete systems 2 and 3 at the BP86/6-31G* level of theory. In both cases, two minima of similar energy $(\Delta G < 3 \text{ kcal/mol at } 25 \text{ °C})$, associated with the open and closed forms, were located on the potential hypersurface.¹⁶

(12) Tamm, M.; Dressel, B.; Baum, K.; Lügger, T.; Pape, T. J. Organomet. Chem. 2003, 677, 1.

- (13) See Supporting Information for details.
- (14) (a) Brown, N. M. D.; Davidson, F.; Wilson, J. W. J. Organomet. Chem. 1981, 209, 1. (b) Brown H. C.; Racherla, U. S. J. Org. Chem. 1986, 51, 427.
- (15) (a) Burford, N.; Losier, P.; MacDonald, C.; Kyrimis, V.; Bakshi, P. K.; Cameron, T. S. *Inorg. Chem.* **1994**, *33*, 1434. (b) Jacobsen, H.; Berke, H.; Döring, S.; Kehr, G.; Erker, G.; Fröhlich, R.; Meyer, O. *Organometallics* **1999**, *18*, 1724.
- (16) For both compounds, the absence of $P \rightarrow B$ interaction in the *open* forms **20** and **30** is supported by the long PB distances (>3 Å), while the corresponding *closed* forms **2c** and **3c** feature short PB distances (~2.2 Å).

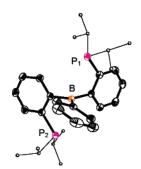


Figure 1. Thermal ellipsoid diagrams (50% probability) for the *open* form **20**. Thermal ellipsoid for *i*Pr groups and hydrogen atoms are omitted for clarity.

These calculations support the hypothesis that there exists an equilibrium between the *open* and *closed* forms in solution at room temperature, with negligible ring strain being induced by the *o*-phenyl spacer.¹⁷

To explore these $P \rightarrow B$ interactions further, NMR studies of the open/closed equilibrium were carried out in solution at low temperature and in the solid state.¹³ Interestingly, in THF- d_8 at -100 °C, the ³¹P NMR signal for **3** splits into two signals at $\delta^{31}P = +26.1 (P \rightarrow B)$ and -2.9 (free P) ppm, in a 1:2 relative ratio by integration, respectively. A rather similar ³¹P NMR pattern was obtained for a solidstate sample with three signals of near-identical relative integration being observed at +28.5, +1.0, and -1.1 ppm. Combined with the ¹¹B NMR signal observed at +13.0 ppm in the solid state,¹⁸ these data are most likely attributable to a frozen *closed* form of **3**. This has been further corroborated by computing the ¹¹B and ³¹P NMR chemical shifts for the optimized open and closed forms of 3 via the GIAO method (Table 1). Notably, the experimental data are in excellent agreement with those predicted for the *closed* form 3c, but differ significantly from those of the open form **30**.

For the related diphosphine-borane **2**, the two phosphorus atoms remain equivalent upon cooling a THF solution to -100 °C, and only a slight broadening of the ³¹P NMR signal ($\delta^{31}P = +11$ ppm) was noticed. In the solid state, a single resonance was observed at $\delta^{31}P = -2$ ppm. More significantly, the solid-state ¹¹B NMR resonance at +71.0 ppm strongly suggests that unlike **3**, the diphosphine-borane **2** adopts the *open* form in the solid state. This difference in behavior is supported by the computed NMR data, ¹¹B NMR chemical shifts of +64.4 and +12.1 ppm being predicted for the *open* and *closed* forms **20** and **2c**, respectively.

Intrigued by the different spectroscopic data obtained for 2 and 3 in the solid state, single crystals suitable for X-ray diffraction analyses were grown for both compounds. In agreement with the conclusions drawn from the NMR investigations, the di- and tri-phosphine-boranes were found to adopt the *open* (**20**) and *closed* (**3c**) forms, respectively (Figures 1 and 2, Table 2). As would be expected, rather

⁽¹⁷⁾ A very similar P–B distance (2.22 Å) and a near identical P–B bonding energy (ΔE with ZPE correction = 2.8 kcal/mol) were predicted for the related *unconstrained* intermolecular adduct *i*Pr₂-PPh \rightarrow BPh₃.¹³

⁽¹⁸⁾ No ¹¹B NMR signals could be detected for low-temperature solutions of 2 and 3.



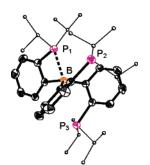


Figure 2. Thermal ellipsoid diagrams (50% probability) for the *closed* form **3c**. Thermal ellipsoid for *i*Pr groups and hydrogen atoms are omitted for clarity.

long B–P distances (~3.0 Å) and a planar environment around boron ($\Sigma B\alpha = 359.9^{\circ}$) were observed for **20**. The two phosphino-substituted phenyl rings are orientated almost perpendicularly to the boron coordination plane, while the unsubstituted ring is rotated out of the plane by 31.5°. This latter observation, combined with the slightly shortenened B–C_{ipso} bond length (1.56/1.59 Å), may indicate some stabilization of the Lewis acid via π -donation. The presence of an intramolecular P \rightarrow B interaction in the related triphosphine-borane **3c** is apparent from the short PB distance (2.15¹⁹ vs 3.27 and 3.31 Å for the two other P atoms) and

Table 2.	Computed and Experimentally Determined Selected	
Geometric	Data for 2 and 3 (Bond Lengths in Å, Bond Angles in deg)

Geometric Data for 2 and 5 (Dond Lenguis III A, Dond Angles III deg)										
	BP_1	BP_2	BP_3	ΣΒα	$\Sigma P_1 \alpha$	$\Sigma P_2 \alpha$	$\Sigma P_3 \alpha$			
20 (exptl)	2.993	2.993	_	359.9	309.8	309.8	_			
20 (theor)	3.081	3.053	_	360.0	310.5	311.1	_			
2c (theor)	2.154	3.318	_	350.7	328.3	303.5	_			
3c (exptl)	2.154	3.307	3.267	348.9	328.4	301.0	302.7			
3c (theor)	2.221	3.428	3.317	349.6	327.5	307.4	303.9			
30 (theor)	3.376	3.232	3.259	359.8	306.8	317.1	308.4			

the noticeable pyramidalization of the boron environment ($\Sigma B \alpha = 348.9^{\circ}$).²⁰

In conclusion, the characterization of both the *open* and *closed* forms of the di- and tri-phosphine boranes 2 and 3 provides evidence for quasi-thermoneutral $P \rightarrow B$ interactions. Future development of PB systems as molecular probes and activators²¹ should greatly benefit from such investigations on $P \rightarrow B$ interactions. Through modulation of the organic backbone and substitution pattern, we are currently trying to identify new PB systems that would adopt the *closed*, protected, form in the ground state, but whose related *open*, reactive, form would remain accessible energetically.

Acknowledgment. The CNRS, UPS, ANR, and Royal Society are warmly acknowledged for financial support of this work. We also thank IDRIS (CNRS, Orsay, France) for calculation facilities and Dr. H. Gornitzka (X-ray Diffraction Study Service, Université Paul Sabatier, France) and Dr. D. Apperley (EPSRC Solid-state NMR Service, Durham University, UK) for their assistance.

Supporting Information Available: Experimental and computational details, crystallographic data. This material is available free of charge via the Internet at http://pubs.acs.org.

IC7006556

⁽¹⁹⁾ This value is in the upper range of those observed in phosphineborane adducts [2.05 Å in (-PhNCH₂CH₂NPhPPh-)BPh₃^{15a} and 2.18 Å in Ph₃P → B(C₆F₅)₃^{15b}], including in four-membered rings: Breen, T. L.; Stephan, D. W. Organometallics **1997**, *16*, 365.

⁽²⁰⁾ The related triphosphine-alane [*o*-(Ph₂PCH₂)C₆H₄]₃Al exhibits a pentacoordinate aluminium (C₃P₂) center and trigonal-bipyramidal geometry: Müller, G.; Lachmann, J.; Rufińska, A. *Organometallics* **1992**, *11*, 2970.

⁽²¹⁾ The critical role of intermolecular P → B interactions in the heterolytic cleavage of dihydrogen by phosphine/borane combinations has been recently demonstrated: Welch, G. C.; Stephan, D. W. J. Am. Chem. Soc. 2007, 129, 1880.